



Contents

Transforming landscapes for over 25 years 4-5	slipbond	20-2
Types of suitable base for paving 6-7	cempoint	22-2
prem-prime8-9	ProClean	. 24-2
prembed	Case Studies	26-3
premjoint	Inspiration	32-3
porcelpoint	Supporting your journey	3
flowpoint fine	Reducing our environmental impact	3
eco-bed	Product Selector	38-3

Transforming landscapes for over 25 years...

UltraScape has been helping to transform landscapes for over 25 years. Our range of high performance, rapid strength, bedding, priming, pointing and jointing solutions, has been used and specified by contractors, landscapers, architects and engineers on a range of major schemes worldwide.



Over recent years, homeowners have increasingly invested in their outdoor living areas and become inspired by seamless indoor to outdoor living spaces. This is often realised by maintaining key design elements in both your home and garden, while maximizing the view of your outdoor spaces.

Creating a seamless indoor-outdoor living design is a great way to make a small space feel bigger, flood your home with natural light and let in the natural beauty of your home's outdoor spaces.

Our range of paving installation materials work perfectly with natural stone pavers, including porcelain and granite. We have grouts and mortars that can be used internally and externally, creating a truly unified transition, with long-lasting results.

Read on to discover how UltraScape can help to reinvent your outdoor space...



Types of suitable base for paving

The key to a successful and durable installation, is making sure you apply product to the correct substrate.

Option one Concrete Base

Traditionally, when paving externally, a concrete base is required. A typical concrete base is made up of 100mm of type one compacted stone. Once the stone has been compacted, a 200mm concrete screed should be poured over the base. It is really important that the screed is left to fully cure - we recommend leaving a concrete screed to cure for at least 6 weeks in dry conditions, prior to applying an adhesive bed. A fully cured screed will not only provide a solid base, but it will also provide a foundation to create 'falls' - a slight gradient in the bedding mortar bed that will allow water to run off.

Stage 4 Jointing of the paving can be Apply UltraScape prem-prime or proachieved using any of the following prime to the back of the paver. before products: UltraScape flowpoint or fixing onto the wet bedding mortar. Stage 3 premjoint. Apply the bedding mortar (eco-bed, slipbond or prembed mortar) to the primed concrete base. Stage 1 Concrete base on type 1 hardcore. Ensure concrete is dry, clean and sound before Stage 2 continuation or project. Prime concrete surface with UltraScape prem prime or pro-prime. Note: For concrete base applications UltraScape premjoint should be applied using the dry method and once grouting is in place, the joint should be struck using a pointing iron.

Stage 5

Option two Compacted Stone

An alternative method for external paving would be a sub-base of 100mm of type one compacted stone. This is made up of one 50mm layer of compacted stone, followed by a second 50mm layer. Once this has been achieved, the pavers can be applied onto a bedding mortar such as UltraScape eco-bed.

Note: For compacted stone applications in colder conditions, UltraScape premjoint should be applied using the dry method to avoid frost damage.

Stage 3 Stage 4 Mix UltraScape prem-prime or pro-prime, Fix paving into the wet bedding mortar following on from point apply product to the back of the paver using a roller or brush method prior to bedding the 3, adjust the paver and compact paver, ensuring primer is still wet. into the bedding mortar to achieve full bed contact. Stage 2 Mix and apply UltraScape eco-bed or prembed mortar to a minimum bed depth of 50mm. Stage 5 Stage 1 Jointing of the paver can be Type 1 hardcore (MOT). achieved using any of the following A minimum of 100mm products: UltraScape flowpoint or compacted stone is required. premjoint.*

For a semi permeable system, use UltraScape's prembed bedding mortar and premjoint jointing compound. This method allows the passage of water back through to the ground, eliminates surface flooding and ponding and allows foot traffic within 12 hours.

EASE OF USE





prem-prime

Slurry primer / bonding mortar

- Provides exceptional bond and durability
- Ideal for use with 20mm porcelain tiles
- Just add water

- Quick and easy application
- BS 7533 compliant





Mixing Bucket



Brush or



Water







prembed

Fibre modified cement binder

- For use with type 1 hardcore and concrete
- Simply mix with Sharp sand and water
- Dual mix ratio for heavy or light trafficked areas
- Maintains porosity to facilitate drainage

TOOLS REQUIRED



Mixing Bucket



rowe



Sharp Sand



Water







Water







porcelpoint

Flowable porcelain grout

- Designed for use with Porcelain
- Walk on: 1 hour
- Joint widths 2-50mm



TOOLS REQUIRED





Squeegee









Squeegee









slipbond

Flexible cladding adhesive for internal and external wall and floor installations

- Provides exceptional bond and durability
- Bed thickness: 3-20mm, up to 1m²
- Set time: 16 hours
- Extended workability
- For vertical and horizonal applications

TOOLS REQUIRED



Mixing

Bucket



Measuring

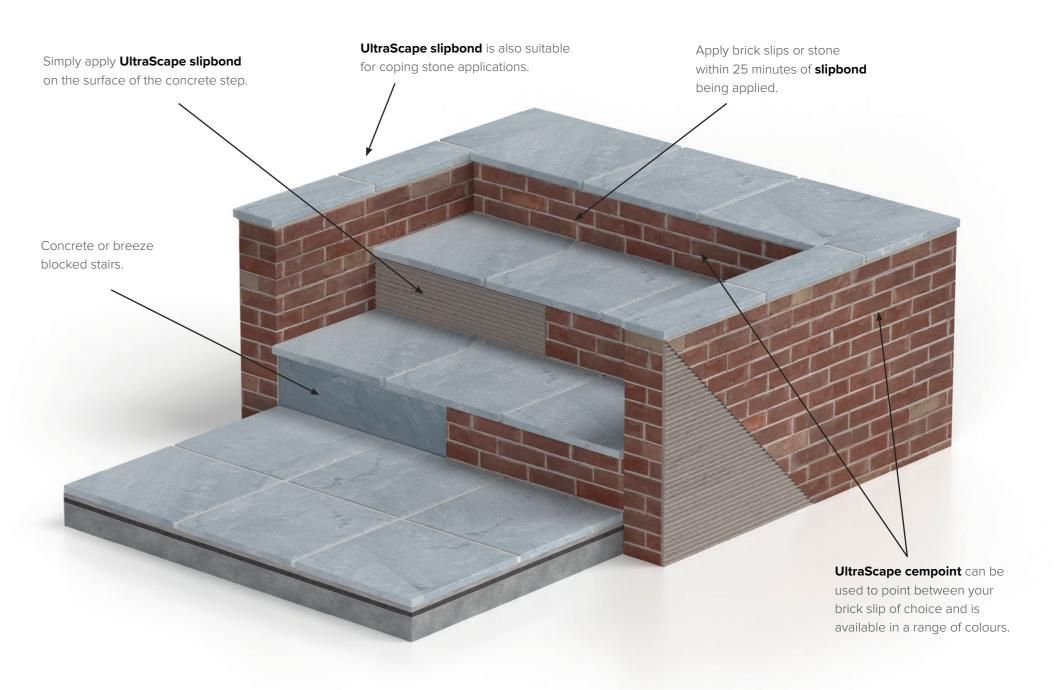


Drill and Paddle

Notched

Trowel





SLIPBOND | 21 20 | SLIPBOND





cempoint

Gun injected mortar for vertical applications

- Ideal for pointing and repointing many types of brickwork
- Set time: 2.5 hours
- Minimum joint width: 5mm
- Just add water

TOOLS REQUIRED



Bucket









Trowel





Tool





Brush



Sponge

Available Colours




YORKSTONE



LIGHT GREY


LIGHT BROWN



NATURAL

DARK GREY





CEMPOINT | 23 22 | CEMPOINT

WHITE

SANDSTONE



ProClean

A range of dedicated, specialist cleaners, sealers and maintenance solutions to keep stone and tiles looking pristine.

Seal. Protect. Maintain.



Xtreme Clean

Heavy duty tile, stone & grout cleaner



Ероху Resin-off

Grout & Polymer Remover



Grout Aid

Final rinse additive



Tile & Grout Sealer

Impregnating Sealer for grout and tiles



Grout Haze Remover

Cement & Grout Residue Cleaner



Easy Clean **Tile Protector**

Temporary protective sealer for use prior to grouting or jointing



Porcelain Tile & **Stone Cleaner**

Everyday cleaner









UltraScape's summer with the Royal Horticultural Society



Designer, Rachel Platt, won a Silver Gilt Medal, Best Construction and Best Young Designer at RHS Tatton Park for her Covid Recovery Garden. Several UltraScape materials were used in the construction of it including pro-bed HS bedding mortar, pro-prime slurry primer, flowpoint fine in Natural Grey and slipbond brick slip adhesive. Rachel's breath-taking garden featured a tree with messages of support and remembrance, transparent arbour and rain garden.

Silver Gilt Medal Award winner, **Bea Tann**, the youngest gardener to feature at RHS Chelsea Flower Show, used UltraScape slipbond and cempoint to install the reclaimed rough stone bricks in her 'Enchanted Rain Garden', inspired by a rainy day in Manchester.



Joe Swift, much-loved garden designer and TV Presenter, had the honour of designing BBC Radio 2 and The One Show's 'Sow Grow and Show Garden' at 2022 RHS Tatton Park. Created to celebrate and encourage 'growing our own' Joe's stunning garden featured a potting bench, raised beds full of salad and vegetables and an abundance of beautiful grasses and perennials.

UltraScape's bedding and priming materials were used to install the paving which framed the wooden seating areas.

The RHS and Eastern Eye Garden of Unity Horticultural Society





Designed by Manoj Malde, the RHS's Ambassador for diversity and inclusivity, this beautiful and vibrant garden promotes horticulture for everyone, everywhere.

Inspired by Manoj's Indian heritage, the garden has inclusivity and sustainability at its heart. Alongside peat-free planting, the garden also embraced the use of reclaimed materials to create the limestone path and used eco-bed to install the limestone paving.



This stunning Silver-Gilt show garden draws creative inspiration from the way knowledge is passed down from generation to generation and interpreted in the modern world. The inspiration of the garden is that of a young couple who have used the knowledge passed to them from their grandparents to create a garden that expresses their ideals of longevity, biodiversity and habitat for the future.

To assist with the longevity and sustainable features of this garden, landscaping expert and garden consultant, G K Wilson Landscapes, opted to use UltraScape eco-bed environmentally friendly bedding mortar and slipbond brick slip adhesive to install the beautiful Lunar Sand pavers and Dover Taupe porcelain wall tiles.

For the finishing flourish, the paving was grouted using UltraTile ProGrout Flexible in Almond and Grey.

RBC Brewin Dolphin Garden



UltraScape creates picture perfect landscapes

Multi award-winning Flitch Landscape Design & Build have created a beautiful garden landscape using UltraScape's market-leading flowable grout.

Background

A beautiful domestic garden and patio in Southey Green in Essex has undergone a transformation thanks to the expertise of Flitch Landscape Design & Build.

The Challenge

It was the homeowners dream to use reclaimed Yorkstone cobbles as part of their design. A robust, but beautiful, grout was required due to constant use and because of the variances in depth, a flowable grout was preferred to save time, and the landscapers knees.



The Solution


Experts at creating unique and contemporary outdoor spaces, Flitch Landscape Design & Build used UltraScape flowpoint to joint the reclaimed Yorkstone cobbles and pavers to create a picture-perfect sidewalk and generous patio.


UltraScape flowpoint is a flowable grout which allows for large areas of paving to be grouted quickly. Suitable for joints from 3mm to 50mm and as deep as 200mm, flowpoint has been developed over a number of years to provide a durable and aesthetically pleasing finish which will not crack or stain.

With an initial set after just 15 minutes, and a walk on time of one hour, it is unsurprising that flowpoint has become synonymous with fast application, costeffective and robust jointing.

UltraScape flowpoint is available in two colours – Natural Grey and Charcoal – and four varieties. There is something for all designs and tastes.





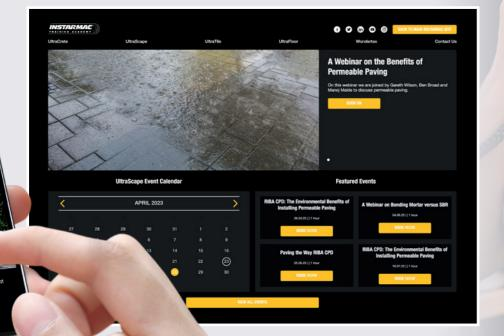


Supporting your journey

The UltraScape team will be on hand to help you every step of the way, from initial design, specifying the right product and after sales support.

> We have a wealth of online and offline resources at your disposal too, including webinars, videos, technical datasheets – everything you need to get the job done!

Contact us t: 01827 254400 e: email@instarmac.co.uk



Reducing our environmental impact

We are committed to continuously re-evaluating and reducing environmental impact to encourage a positive, long-term future.

1. Resources

Less Raw Materials: Many of our products contain recycled materials. We look to do this wherever possible to reduce our reliance on declining raw materials, producing more sustainable products.

2. Manufacturing

Operating Responsibly: We take all the necessary measures needed to ensure our products are manufactured efficiently and with as little environmental impact as possible

Our other brands...



Proven and trusted highways maintenance and repair materials



Ready mixed and cement-based wall and tile adhesives, grouts and ancillaries

Levelling and smoothing compounds, DPM and primer for commercial flooring applications

3. Transport

Delivering Efficiently: We own a 37-strong fleet and invest in the most up-to-date logistics technology and efficiency procedures to ensure that we offer an award-winning delivery service, with minimal carbon footprint.

4. Usage

Expert Guidance: Our highly skilled and experienced training team annually deliver over 100 customer training sessions to ensure the correct installation of our products, increasing their lifespan and reducing waste.

5. Recycling

No Waste: We have been a zero waste to landfill since 2014, meaning all of our postproduction waste is reused or recycled and operate a successful pallet recycling scheme.







A range of internal finishing solutions to include drylining, decorative texturing, coving, jointing and joint tapes



ULTRASCAPE

alongside all stone manufacturers with excellent results

Product Selector Guide

Bond strength



2.5N/mm² (28 days)*



> 2.5N/mm²





2.5N/mm² (28 days)*



> 1.5N/mm² (28 days)









	prem-prime	porcelpoint	flowpoint fine	premjoint
Product overview	Single part, pre-blended slurry primer	Flowable porcelain grout	Fine slurry jointing mortar	A high specification, decorative, brush- in pave jointing solution, suitable for use with granite, porcelain and other premium quality natural stone
Working time at 20°C	3 hours	20 mins	20 mins	35-45 mins
Set time for foot traffic at 20°C	N/A	1 hour	1 hour	24-48 hours
Set time for vehicular traffic at 20°C	N/A	4 hours	4 hours	N/A
Unit size	17kg bucket	20kg bucket	20kg bucket	15kg bucket
Product yield	14.37 litres	11.12 litres	11.12 litres	-
Coverage	13m² per bucket	50m² per bucket using 900 x 600 x 20mm porcelain (4mm joint)	1m² per bucket using 100 x 100 x 100mm setts (6mm joint) 7m² per bag using 600 x 400 x 60mm flags (6mm joint)	Joint width x joint depth: 8-9.5 sqm based on a paving size of 450mm x 450mm x 25mm (depth) for an 8mm joint gap
Minimum and maximum width/depth	2-3mm	2-50mm	2-50mm	3-20mm
Compressive strength	N/A	49.6N/mm² (28 days)	49.6N/mm² (28 days)	6.70N/mm² (28 days)
Bond strength	2.5N/mm² (28 days)	1.5N/mm² (28 days)	1.5N/mm² (28 days)	-

*With prem-prime

PRODUCT SELECTOR GUIDE | 39

